







INDUST





TRANSPORT

ORT EMERGENC

Master MPS









10-120 kVA 10-200 kVA







SmartGrid ready



Flywheel compatible





Supercaps UPS

Service

HIGHLIGHTS

- Efficiency Control System (ECS)
- Robust and reliable
- Galvanic isolation
- High overload capacity
- Extensive parallel configurations



Total protection

Master MPS series UPS provide maximum protection and power quality for mission critical loads, including data centres, industrial processes, telecommunications, security and electro-medical systems. Master MPS is an on-line double conversion UPS (VFI SS 111 - IEC EN 62040-3) with a transformer isolated inverter.

The Master MPS range includes three-phase input and single-phase output versions from 10 to 120 kVA, and three-phase input and

output versions from 10 to 200 kVA. All versions are provided with a 6-pulse thyristor-based rectifier, with or without optional harmonic filters.

A 12-pulse thyristor-based rectifier is available on request for the 60 and 80 kVA versions with or without optional harmonic filters.

Easy source

Master MPS makes supplying the UPS from generator sets and MT/BT transformers

simpler and more efficient, reducing power loss in the system and coils, correcting the power factor and eliminating current harmonics created by the loads supplied by the UPS.

In addition to this, the progressive rectifier start-up (power walk-in) and the option to reduce battery charging currents, allow for a reduction in the input current uptake. This means less demand on the source, which is particularly useful when the source is a generator set.

Flexibility

Master MPS is suitable for a wide range of applications including IT and the most demanding industrial environments. The UPS is suitable for power capacitive loads such as blade servers, from 0.9 leading to 0.8 lagging. With a broad range of accessories and options, complex configurations and system architectures can be achieved to guarantee maximum power availability and the option to add new UPS without interruption to existing installation.

Battery care system: maximum battery care


Normally the batteries are kept charged by the rectifier; when mains power fails, the UPS uses this energy source to power the consumers. Proper battery care is therefore critical to ensuring correct UPS operation under emergency conditions. The Riello UPS battery care system consists of a series of functions designed to optimise battery management and achieve the best performance and operating life possible. Master MPS is also compatible with different battery technologies: vented open lead acid, VRLA AGM, Gel, NiCd, Flywheels, Supercaps and Lithium.

Specific solutions

The UPS can be adapted to meet the most specific requirements. Contact our TEC team to discuss specific solutions and options not listed in this catalogue.

Advanced communications

- Compatible with TeleNetGuard for remote monitoring.
- Advanced multi-platform communications for all operating systems and network environments: PowerShield³ monitoring and shutdown software included for Windows operating systems 10, 8, 7, Hyper-V, 2016, 2012, and previous versions, Mac OS X, Linux, VMWare ESXi, Citrix XenServer and other Unix operating systems.
- Double RS232 serial



Detail of connection area

- 2 slots for the installation of optional communications accessories such as network adapters, potential free contacts, etc.
- REPO Remote Emergency Power Off for switching off the UPS via a remote emergency button
- Input for the connection of the auxiliary contact of an external manual bypass
- Input for synchronisation from an external source
- Graphic display panel for remote connection.

Maximum reliability and availability

- Distributed or centralised parallel configuration of up to 8 units per redundant (N+1) or power parallel system. Parallel configurations using models with different power ratings are also possible.
- Hot System Expansion (HSE): allows the addition of a further UPS into an existing system, without the need to switch off the existing UPS or transfer them to bypass mode. This guarantees maximum load protection, even during maintenance and system expansion.
- Maximum levels of availability, even in the event of an interruption to the parallel bus cable: the system is "FAULT TOLERANT".
 It is not affected by connection cable faults and continues powering the load without disruption, signalling an alarm condition.
- Efficiency Control System (ECS): a system
 to optimise the operating efficiency of
 parallel systems, according to the power
 required by the load. N+1 redundancy is
 guaranteed, with every UPS working in
 parallel at the best load level possible to
 achieve higher overall efficiency.

Options

· UPS Group Synchroniser (UGS)

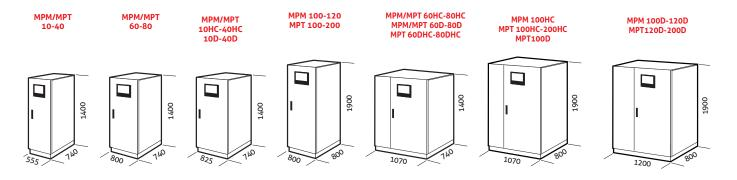
Allows two or more non-parallel UPS devices to remain synchronised even during mains power failure.
The UGS also enables a Riello UPS to be synchronised with another power source that is independent and of a different power rating.

Parallel Systems Joiner (PSJ)

Allows two groups of UPS to be connected in parallel whilst operating, in the event of maintenance (with no interruption to the output), using a power coupling switch. Should one of the UPS in one of the parallel groups fail, it is automatically excluded.

The PSJ connects the remaining UPS, to the other parallel group via an external bypass, in order to continue to guarantee load redundancy.

DIMENSIONS

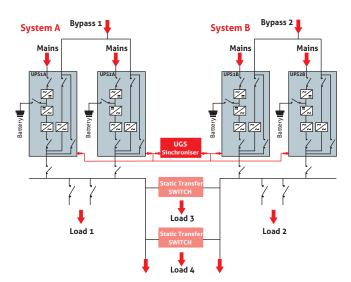


HC= Version with filtering of 5th or 11th harmonics D= Twelve-phase version

DYNAMIC DUAL BUS CONFIGURATION

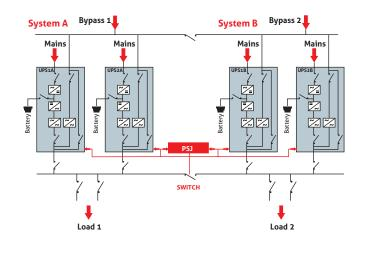
Solution to ensure redundancy up to the distribution of the power supply to the loads and improved STS operation.

+ Downstream fault discrimination

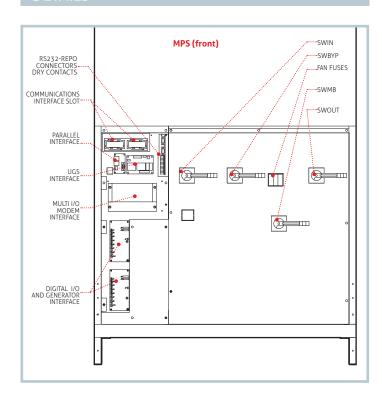


DUAL BUS SYSTEM CONFIGURATION

Solution to ensure redundancy of the power supply even during maintenance. **+ High availability and redundancy**



DETAILS





OPTIONS

SOFTWARE

MULTIPANEL	
MBB 100 A	

PRODUCT ACCESSORIES

Filtering of 5th and 11th harmonics (HC) Isolation transformer Synchronisation device (UGS) Hot connection device (PSJ) Digital I/O and Generator interface Parallel configuration kit (Closed Loop)

Battery cabinets empty or for extended runtimes

Top Cable Entry cabinets
IP rating IP31/IP42

BATTERY BOX

MODELS	BB 1400 384-B1	BB 1400 384-B2 / BB 1400 384-B3 BB 1400 384-B4	BB 1900 396-L6 / BB 1900 396-L7 BB 1900 396-L8 / BB 1900 396-L9
UPS MODELS	MPT 10-60 / MPM 10-60	MPT 10-80 / MPM 10-80	MPT 100-200 / MPM 100-120
Dimensions (mm)	0071	0091	00061

CABINETS WITH TOP ACCESS FOR CABLES

MODELS TCE MPT 100-200 UPS MODELS MPT 100-200 / MPM 100-120

Dimensions (mm)



SINGLE-PHASE ISOLATION TRANSFORMERS

MODELS	TBX 10 M - TBX 80 M	TBX 100 M		
UPS MODELS	MPM 10-80	MPM 100-120		
Dimensions (mm)	1400	1900		

THREE-PHASE ISOLATION TRANSFORMERS

MODELS	TBX 10 T - TBX 80 T	TBX 100 T - TBX 160 T	TBX 200 T - TBX 250 T
UPS MODELS	MPT 10-80	MPT 100-160	MPT 200
Dimensions (mm)	1400	00001	0061

MODELS	MPM 10 BAT	MPM 15 BAT	MPM 20 BAT	MPM 30	MPM 40	MPM 60	MPM 80	MPM 100	MPM 120	
INPUT								T		
Nominal voltage	380 - 400 - 415 Vac three-phase									
Voltage tolerance		400 V + 20% /- 25%								
Frequency		45 - 65 Hz								
Soft start		0 - 100% in 120" (selectable)								
Permitted frequency tolerance			± 2% (selecta	ble from ± 19	6 to ± 5% fron	n front panel)				
Standard equipment provided	-		Back Fee	ed protection;	separable byp	ass line				
BYPASS										
Nominal voltage			220	- 230 - 240 Vā	c single-phase	2 + N				
Nominal frequency			-	50 or 60 Hz	(selectable)					
ОИТРИТ										
Nominal power (kVA)	10	15	20	30	40	60	80	100	120	
Active power (kW)	9	13.5	18	27	36	54	72	90	108	
Number of phases					L					
Nominal voltage			220 - 230 -	- 240 Vac sing	le-phase + N (s	selectable)				
Static stability				± 1	.%					
Dynamic stability				± 5% iı	n 10 ms					
Voltage distortion		< 1% with linear load / < 3% with non-linear load								
Crest factor				3:1 lpea	ıck/lrms					
Frequency stability on battery				0.0	5%					
Frequency				50 or 60 Hz	(selectable)					
Overload		110		tes; 125% for	10 minutes; 1	50% for 1 mi	nute			
BATTERIES										
Туре			VRLA AGM /	GEL; NiCd; Su	percaps; Li-ior	n; Flywheels				
Residual ripple voltage				< 1	.%					
Temperature compensation				-0.5	Vx°C					
Typical charge current				0.2 ×	C10					
INFO FOR INSTALLATION										
Weight without batteries (kg)	200	220	230	270	302	440	500	580	1000	
Dimensions (WxDxH) (mm)		5	55 x 740 x 140	0		800 x 74	.0 x 1400	800 x 800 x 1900	1200 x 800 x 1900	
Remote signals				dry co	ntacts					
Remote controls				ESD and	l bypass					
Communications		Doub	 le RS232 + dry			unications into	erface			
Operating temperature				0 °C/ ·						
Relative humidity				<95% non-	condensing					
Colour		Dark grey RAL 7016								
Noise level at 1 m (ECO Mode)		60 dBA				62 dBA				
IP rating				IP.	20					
Smart Active efficiency				up to	98%					
Standards		Directives LV 2014/35/EU - 2014/30/EU; Safety IEC EN 62040-1; EMC IEC EN 62040-2; Performance IEC EN 62040-3								
Classification in accordance with IEC 62040-3		(Voltage Frequency Independent) VFI - SS - 111								
Moving the UPS				Palle	t Jack					

BAT Also available with internal batteries

MODELS	MPT 10 BAT	MPT 15 BAT	MPT 20 BAT	MPT 30	MPT 40	MPT 60	MPT 80		
INPUT									
Nominal voltage	380 - 400 - 415 Vac three-phase								
Voltage tolerance	400 V + 20% /- 25%								
Frequency		45 - 65 Hz							
Soft start			0 - 100	% in 120" (sele	ctable)				
Permitted frequency tolerance		± 2% (selectable from ± 1% to ± 5% from front panel)							
Standard equipment provided				tection; separab	•				
BYPASS			· .						
Nominal voltage			380 - 400	- 415 Vac three-	phase + N				
Nominal frequency			50 c	r 60 Hz (selecta	ble)				
OUTPUT									
Nominal power (kVA)	10	15	20	30	40	60	80		
Active power (kW)	9	13.5	18	27	36	54	72		
Number of phases				3 + N					
Nominal voltage			380 - 400 - 415	Vac three-phase	+ N (selectable)			
Static stability				± 1%					
Dynamic stability				± 5% in 10 ms					
Voltage distortion		< 1% with linear load / < 3% with non-linear load							
Crest factor				3:1 lpeack/lrms					
Frequency stability on battery				0.05%					
Frequency			50 c	r 60 Hz (selecta	ble)				
Overload		110%	for 60 minutes; 12	25% for 10 min	utes; 150% for :	1 minute			
BATTERIES									
Туре			VRLA AGM / GEL; I	NiCd; Supercaps	; Li-ion; Flywhee	els			
Residual ripple voltage				< 1%					
Temperature compensation				-0.5 V/°C					
Typical charge current				0.2 x C10					
INFO FOR INSTALLATION									
Weight without batteries (kg)	228	241	256	315	335	460	540		
Dimensions (WxDxH) (mm)			555 x 740 x 1400)		800 x 74	.0 x 1400		
Remote signals				dry contacts					
Remote controls				ESD and bypass					
Communications		Double (RS232 + dry conta	cts + 2 slots for	communication	s interface			
Operating temperature				0 °C / +40 °C					
Relative humidity			<95	% non-condens	sing				
Colour	Dark grey RAL 7016								
Noise level at 1 m (ECO Mode)	60 dBA 62 dBA								
IP rating				IP20					
Smart Active efficiency				up to 98%					
Standards	Directives LV 2014/35/EU - 2014/30/EU; Safety IEC EN 62040-1; EMC IEC EN 62040-2; Performance IEC EN 62040-3								
Classification in accordance with IEC 62040-3	(Voltage Frequency Independent) VFI - SS - 111								
Moving the UPS	Pallet Jack								

BAT Also available with internal batteries

MODELS	MPT 100	MPT 120	MPT 160	MPT 200					
INPUT									
Nominal voltage		380 - 400 - 415	Vac three-phase						
Voltage tolerance		400 V + 20	· · · · · · · · · · · · · · · · · · ·						
Frequency		45 - 6	55 Hz						
Soft start		0 - 100% in 120" (selectable)							
Permitted frequency tolerance	± 2% (selectable from ± 1% to ± 5% from front panel)								
Standard equipment provided	Back Feed protection; separable bypass line								
BYPASS									
Nominal voltage		380 - 400 - 415 Va	ac three-phase + N						
Nominal frequency		50 or 60 Hz	(selectable)						
OUTPUT									
Nominal power (kVA)	100	120	160	200					
Active power (kW)	90	108	144	180					
Number of phases		3 +	- N	J					
Nominal voltage		380 - 400 - 415 Vac thre	e-phase + N (selectable)						
Static stability		± 1	.%						
Dynamic stability		± 5% ir	10 ms						
Voltage distortion		< 1% with linear load / <	3% with non-linear load						
Crest factor		3:1 lpea	ck/lrms						
Frequency stability on battery		0.0	5%						
Frequency		50 or 60 Hz	(selectable)						
Overload	110% for 60 minutes; 125% for 10 minutes; 150% for 1 minute								
BATTERIES									
Туре	VRLA AGM / GEL; NiCd; Supercaps; Li-ion; Flywheels								
Residual ripple voltage		< 1	.%						
Temperature compensation		-0.5	V/°C						
Typical charge current		0.2 x	C10						
INFO FOR INSTALLATION									
Weight (kg)	600	610	690	790					
Dimensions (WxDxH) (mm)	800 x 800 x 1900								
Remote signals		dry co	ntacts						
Remote controls		ESD and	l bypass						
Communications	Double RS232 + dry contacts + 2 slots for communications interface								
Operating temperature		0 °C /	+40 °C						
Relative humidity	<95% non-condensing								
Colour	Dark grey RAL 7016								
Noise level at 1 m (ECO Mode)	65 dBA 68 dBA								
IP rating	IP20								
Smart Active efficiency	up to 98%								
Standards	Directives LV 2014/35/EU - 2014/30/EU; Safety IEC EN 62040-1; EMC IEC EN 62040-2; Performance IEC EN 62040-3								
Classification in accordance with IEC 62040-3	(Voltage Frequency Independent) VFI - SS - 111								
Moving the UPS	Pallet Jack								